Genetic Resources Communication

Genetic Resources Communication

No. 12, 1988

Germplasm collection and preliminary evaluation of <u>Desmodium</u> <u>ovalifolium</u> Wall.

R. Schultze-Kraft<sup>1</sup> and G. Benavides<sup>1</sup>



ISSN 0159-6071 ISSN 0643 03685 7

Genetic Resources Communication

#### No. 12, 1988

# Germplasm collection and preliminary evaluation of <u>Desmodium</u> <u>ovalifolium</u> Wall.

#### R. Schultze-Kraft<sup>1</sup> and G. Benavides<sup>1</sup>

#### SUMMARY

The presently available <u>Desmodium ovalifolium</u> collection comprises 137 accessions. Most of the accessions were collected in Thailand, peninsular Malaysia and Sumatra in Indonesia, during collecting missions carried out by CIAT and collaborating national research institutions, in 1979-88. Germplasm collection sites were located between latitudes 20°N and 4°S, and between longitudes 98°E and 105°E, with a concentration in southern Thailand. All accessions originated from subhumid to humid regions with an annual rainfall of 1190-4540 mm and 0-7 months of dry season. Soils at collection sites were usually acid.

A description is given of a preliminary evaluation trial which was conducted with 84 accessions at Quilichao, Cauca, Colombia. All materials demonstrated good adaptation to an acid Ultisol with 89% Al-saturation. The accessions manifested considerable variation in days to first flower, herbage production, nutritive quality and relative palatability. As a result of this study, a core collection of <u>D</u>. <u>ovalifolium</u> for wider regional testing is suggested. It comprises 28 particularly agronomically promising accessions as well as ecotypes that represent the natural distribution of the species. The need to collect more germplasm is discussed and several countries worthy of further collection are identified.

<sup>1</sup> Centro Internacional de Agricultura Tropica (CIAT), Apartado Aéreo 6713, Cali, Colombia

Keywords: genetic resources, accessions, agronomic characteristics, tropical legumes

Published by: CSIRO Division of Tropical Crops and Pastures, 306 Carmody Road, St Lucia, Qld 4067, Australia.

# GERMPLASM COLLECTION AND PRELIMINARY EVALUATION OF DESMODIUM OVALIFOLIUM WALL.

## R. Schultze-Kraft and G. Benavides Tropical Pastures Program, Centro Internacional de Agricultura Tropical (CIAT), Apartado Aéreo 6713, Cali, Colombia, S.A.

#### INTRODUCTION

<u>Desmodium</u> is one of the largest of the tropical legume genera and comprises about 350 species. Its distribution is pantropical, with Southeast Asia as an important center of species diversification (Williams 1983). Some of the better known species that originate from this region are <u>D</u>. <u>heterocarpon</u>, <u>D</u>. <u>heterophyllum</u>, <u>D</u>. <u>ovalifolium</u> and <u>Codariocalyx</u> gyroides (syn. <u>D</u>. gyroides).

Desmodium ovalifolium has been known for some time as a commercial cover legume in SE Asian plantation agriculture (Imrie et al. 1983). Its importance there, however, has declined considerably because of its susceptibility to pink disease (Sclerotium (formerly Corticium) salmonicolor) (Y.K. Chee, pers. comm.). Research on its potential as a pasture legume is more recent, and has shown D. ovalifolium to be particularly well adapted to the acid, low-fertility soils of tropical America's high-rainfall regions. The species is considered as promising in Bolivia, Brazil, Colombia, Costa Rica, Cuba, Ecuador, Honduras, Mexico, Nicaragua, Panama, Peru, and Venezuela (Pizarro 1985). Because of its stoloniferous, mat-forming growth habit, it is a good legume for association with stoloniferous, aggressive grasses such as Brachiaria spp. (Grof 1982). It is considered as low to medium quality only (Salinas and Lascano 1983). Yet, D. ovalifolium, as represented by the commercial cover crop variety (accession CIAT 350), has produced, in association with B. dictyoneura, over three years, average animal liveweight gains of 400-700 kg/ha/year (CIAT 1987).

The factors which limit the wider use of the commercial <u>D</u>. <u>ovalifolium</u> variety as a pasture legume are: pests, that is, the <u>Desmodium</u> root-knot nematode, <u>Meloidogyne javanica</u> (Lenné 1981), and a recently discovered stem-gall nematode, <u>Pterotylenchus cecidogenus</u> (Siddiqui and Lenné 1984); false rust, a fungal disease caused by <u>Synchytrium desmodii</u> (Lenné 1985) which, as yet, is a problem principally in Colombia; low feeding value because of high tannin content (Rotar 1965); slow rate of establishment (Ridzwan and Sariam 1982); and drought periods longer than 3-4 months (CIAT 1979).

Past research on <u>D</u>. <u>ovalifolium</u> was performed within a very narrow germplasm range which was, in practical terms, restricted to the commercially available SE Asian cover crop variety. By the late 1970's, an 18-accession collection of <u>D</u>. <u>ovalifolium</u> germplasm had been assembled at CIAT through correspondence and direct field collection. It was described and evaluated by Sobrinho (1982). Since then the collection has continued to increase through the work of collecting missions in SE Asia.

### TAXONOMY OF D. OVALIFOLIUM AND D. HETEROCARPON

In his taxonomic revision of Southeast Asian Desmodium species, Ohashi (1973) does not recognise D.  $\underline{ovalifolium}$  as an independent species. Rather he considers it as part of D. <u>heterocarpon</u> DC. ssp. <u>heterocarpon</u> var. heterocarpon. However, we suggest that, for the sake of better communication among tropical pasture scientists, the use of the old species name is preferable. We reached this conclusion because of a series of morphological differences between both species that we observed on living plants of more than 300 different populations of the very polymorphic D. heterocarpon and of D. ovalifolium Wall. ex Gagnep., not only in their natural habitat in SE Asia but also under experimental field conditions. Based on these observations, we refer to D. ovalifolium as a herb or sub-shrub that is always prostrate, strongly stoloniferous and mat-forming; with leaves that in young plants are partly unifoliolate, partly always unifoliolate, in mature plants trifoliolate; with leaflets that are ovate to ovate-acuminate, glabrous and brilliant on the upper surface, somewhat coriaceous, and without any markings; and with compact inflorescences that produce densely pubescent In contrast, the typical D. heterocarpon is an erect to semi-erect pods. shrub or sub-shrub, with trifoliolate leaves, and obovate to ovate-acuminate leaflets which are opaque on their upper surface, not coriaceous and with light-green to white markings; inflorescenses are elongated and produce pods that are glabrous to slightly pubescent.

Undoubtedly both species overlap in their morphological features. At plant nursery level we have observed, in a few cases, continuous segregation of morphological characters in populations which obviously are natural hybrids between both species. Successful interspecific hybridisation has also been reported from the University of Florida (K. Quesenberry, pers. comm.).

#### GERMPLASM COLLECTION

The present world collection of <u>D</u>. <u>ovalifolium</u> germplasm which is held at CIAT comprises 137 accessions. Twenty-two percent (30 accessions) are introductions from gene-banks and experimental stations such as the CSIRO Division of Tropical Crops and Pastures and the University of Florida's Agricultural Research Center Fort Pierce, and from commercial sources. Mostly their origin is unknown, although the majority are probably duplicates of commercial lines as represented by CIAT 350, CPI 30012, or IRFL 1090. The remaining 107 accessions were collected in the wild, mostly during collecting missions carried out in 1979-88 by CIAT and collaborating national institutions, in Thailand, Malaysia and Indonesia (Pattanavibul and Schultze-Kraft 1985; Schultze-Kraft et al. 1987) (Table 1 and Figure 1).

D. ovalifolium germplasm has been collected in Laos (accession CIAT 23618, syn. CPI 45379, collected by L. R. Humphreys, University of Queensland), Thailand, peninsular Malaysia, and Indonesia (Sumatra). No collections are known from the remaining SE Asian countries, Burma, Kampuchea, Vietnam, the Philippines, Papua New Guinea, and tropical China, nor from Indonesian islands other than Sumatra. Because most authors have either not recognised D. ovalifolium as a distinct taxon in the sense used in this paper or have deliberately merged it with D. heterocarpon (Ohashi, 1973), its presence in Burma, Kampuchea and Vietnam is not discernible from the literature. Until collecting is undertaken with the recognition of the species as used here, its distribution throughout these countries and Laos (where only one collection is known), will remain obscure.

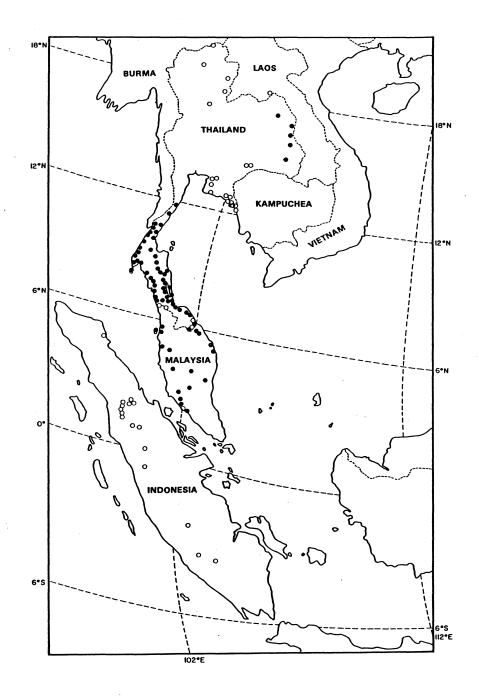


Figure 1 : Distribution of collection sites of  $\underline{D}$ . <u>ovalifolium</u> germplasm.

- Locations of accessions used in the preliminary evaluation trial.
- O Locations of other more recent collections.

Table 1. Origin of D. <u>ovalifolium</u> accessions in the CIAT collection.

CIAT						Dry	month	CIAT						Dry	
Accession	Province/State	Country	Lati-	Long1-	Rain-		no.)	Accession	<b>Province/State</b>	Country	Lati-	Longi-	Rain-	• •	10.)
No.			tude	tude	fall mm/yr		<100	No.			tude	tude	fall mm/yr	<60	<]
33058 05	7 Chiang Rai	Thailand	20°26'N	99°54'E	1630	5	6	13097 /	Phatthalung	Thailand	7°30'N	100°08'E	2250	2	
> 33059 06	O Nan	Thailand	19°06'N	100°49'E		5	7	13124	Trang	Thailand	7°17'N	99°41'E	2320	1	
33060 05		Thailand	19°04'N	99°24'E	1280	6	6	3780	Songkhla	Thailand	7°13'N	100°34'E	2150	3	
23618	Tourakhom	Laos	18°22'N	102°38'E	1660	5	6	13098	Phatthalung	Thailand	7°13'N	100°20'E	2157	2	
-> 33061	Uttaradit	Thailand	18°11'N	101°00'E	1260	5	7	13099,13307	Songkhla	Thailand	7°08'N	100°20'E	2150	2	
-> 33062	Uttaradit	Thailand	17°16'N	100°06'E	1350	5	6	13123	Trang	Thailand	7°06'N	99°47'E	2260	1	
13370	Sakhon Nakhon	Thailand	17°12'N	104°06'E		5	7	13121	Songkhla	Thailand	6°59'N	100°08'E	2150	1	
13081	Muk Dahan	Thailand	16°52'N	104°41'E		5	7	13030	Songkhla	Thailand	6°59'N	100°29'E	2150	2	
13082	Muk Dahan	Thailand	16°32'N	104°41'E		5	7	3781	Songkhla	Thailand	6°59'N	100°41'E	2160	2	
13083	Ubon Ratchathan1	Thailand	15°51'N	104°38'E		5	7	3794	Songkhla	Thailand	6°53'N	100°59'E	2220	1	
13085	S1 Sa Ket	Thailand	15°08'N	104°44'E		5	6	13122	Satun	Thailand	6°52'N	99°48'E	2220	1	
13656	Buri Ram	Thailand	14°25'N	102°48'E		5	6	3784	Pattani	Thailand	6°44'N	101°04'E	2270	1	
13655 -	Buri Ram	Thailand	14°25'N	103°00'E		5	. 6	13118	Narathiwat	Thailand	6°42'N	101°37'E	2620	0	
13657	Chachoengsao	Thailand	13°42'N	101°18'E		5	6	13120	Yala	Thailand	6°41'N	101°08'E	2300	1	
13646	Chon Buri	Thailand	13°07'N	100°55'E	1260	6	6	3793	Songkhla	Thailand	6°39'N	100°57'E	2240	1	
13647	Rayong	Thailand	12°42'N	101°18'E		- 4	6	13117	Narathiwat	Thailand	6°29'N	101°41'E	2650	0	
13648	Chanthaburi	Thailand	12°42'N	101°59'E	2950	3	5	23763	Narathiwat	Thailand	6°26'N	101°59'E	2680	0	
13654	Chanthaburi	Thailand	12°42'N	102°05'E		3	5	13116	Narathiwat	Thailand	6°14'N	102°05'E	2860	0	
13649	Chanthaburi	Thailand	12°27'N	102°15'E		3	5	23764	Narathiwat	Thailand	6°03'N	101°58'E	2810	0	
13653 🧹	Trat	Thailand	12°16'N	102°29'E		3	. 5	3788 /	Narathiwat	Thailand	5°58'N	101°53'E	2760	0	
13650	Trat	Thailand	12°07'N	102°33'E	3640	3	5	13289	Kelantan	Malaysia	5°50'N	102°24'E	2850	0	
13652	Trat	Thailand	12°05'N	102°33'E	3740	3	5	13115	Terengganu	Malaysia	5°46'N	102°26'E	2830	0	
13651 -	Trat	Thailand	11°57'N	102°47'E	4540	2	4	13100	Kedah	Malaysia	5°43'N	100°31'E	2460	0	
13086 -	Prachuap Khiri Khan	Thailand	11°42'N	99°43'E	1190	3	7	13114	Terengganu	Malaysia	5°25'N	103°04'E	2900	0	
13087	Prachuap Khiri Khan	Thailand	11°06'N	99°22'E	2290	1	4	13102	Penang	Malaysia	5°21'N	100°32'E	2910	0	
13140	Chumphon	Thailand	10°32'N	98°54'E	2800	1	3	13101	Penang	Malaysia	5°16'N	100°17'E	2610	0	
13088	Chumphon	Thailand	10°30'N	99°13'E	2080	0	3	13305	Terengganu	Malaysia	5°02'N	103°18'E	2880	0	
13139	Ranong	Thailand	10°22'N	98°47'E	3480	3	4	13103,13104	Perak	Malaysia	4°51'N	100°41'E	4020	0	
13138	Ranong	Thailand	10°10'N	98°43'E	4070	3	4	13105 /	Perak	Malaysia	4°37'N	101°08'E	2540	0	
13089	Chumphon	Thailand	10°01'N	99°04'E	3400	3	4	23655	Aceh	Indonesia	4°33'N	97°55'E	1850	0	
13137 -	Ranong	Thailand	9°54'N	98°38'E		4	4	13112 -	Pahang	Malaysia	3°57'N	102°23"E	2300	Ō	
13090	Surat Thani	Thailand	9°41'N	99°07'E		3	3	13113	Pahang	Malaysia	3°45'N	103°11'E	3030	Ō	
3776	Surat Thani	Thailand	9°37'N	99°08'E	3070	3	3	13106	Perak	Malaysia	3°41'N	101°31'E	3050	Ő	
13136	Ranong	Thailand	9°26'N	98°29'E	3720	3	4	13111	Pahang	Malaysia	3°17'N	102°27'E	1920	Ő	
13135	Phangnga	Thailand	9°14'N	98°27'E		3		13107	Selangor	Malaysia	2°54 'N	101°52'E	2260	ŏ	
13091	Surat Thani	Thailand	9°09'N	98°08'E		3		13108	Negeri Sembilan	Malaysia	2°35'N	102°06'E	2680	ŏ	
13306	Surat Thani	Thailand	9°00'N	99°23'E		3	Ă	13110 -	Melaka	Malaysia	2°23'N	102°13'E	3000	ŏ	
13134,1330		Thailand	8°58'N	98°25'E	3060	3	3	13109	Melaka	Malaysia	2°17'N	102°13'E	2570	ŏ	
13133	Phangnga	Thailand	8°46'N	98°16'E	2640	3	3	23666	North Sumatra	Indonesia	2°17'N	99°44'E	2050	ŏ	
13092	Nakhon Si Thammarat	Thailand	8°35'N	99°27'E	2200	2	3	23665	North Sumatra	Indonesia	2°02'N	99°55'E	2380	ŏ	
13130	Phangnga	Thailand	8°25'N	98°28'E		3	3	23664	North Sumatra	Indonesia	1°44'N	99°58'E	2590	ŏ	
13132	Phangnga	Thailand	8°24'N	98°15'E	2550	3	3	23663	North Sumatra	Indonesia	1°32'N	99°45'E	2230	ő	
13129	Phangnga	Thailand	8°21'N	98"43'E	2420	3	3	23656	North Sumatra	Indonesia	1°28'N	99°44'E	2200	ŏ	
13093	Nakhon Si Thammarat	Thailand	8°21'N	99°36'E	2370	2	3	23657	North Sumatra	Indonesia	1°28'N	99°47'E	2270	ŏ	
13371	Nakhon Si Thammarat	Thailand	8°21'N	100°12'E		2	<u> </u>	23658	North Sumatra	Indonesia	1°23'N	99°46'E	2290	ŏ	
13094	Nakhon Si Thammarat	Thailand	8°10'N	99°45'E		2		23659	North Sumatra	Indonesia	1°12'N	99°46'E	2450	ŏ	
13095	Nakhon Si Thammarat	Thailand	8°09'N	99°54'E		2	4	23661	Riau	Indonesia	1°05'N	100°17'E	3270	ŏ	
13131	Phuket	Thailand	8°04'N	98°20'E	2630	2		23660	North Sumatra	Indonesia	1°03'N	100°02'E	2970	ŏ	
13128	Krab1	Thailand	8°03'N	99°02'E	2460	2	3		West Sumatra	Indonesia	0°09'N	100°45'E	2750	ŏ	
13096	Nakhon Si Thammarat	Thailand	7°52'N	100°01'E	2350	2		23662	West Sumatra	Indonesia		100 45 E	2590	ő	
13126	Trang	Thailand	7°48'N	99°36'E								100°30'E	3140	ŏ	
13120	Krabi	Thailand	7°45'N			2		23195	Jambi	Indonesia	2*43'8			ő	
3778	Songkhla	Thailand	7°32'N	99°17'E 100°26'E	2420 2200	1 2	3	23196 23197	South Sumatra	Indonesia Indonesia	3*37'8	103°13'E 103°45'E	2990 3190	0	
		1001100/	/ 4/ N	11111 76 1	7700		-	74197	South Sumatra	100000010				- 0	

ഗ

¥.

The Philippines, Papua New Guinea, tropical China, and parts of Indonesia have been recently sampled by experienced tropical forage legume collectors i.e., the Indonesian islands of Flores, Lombok, Rote, Sumbawa, Sulawesi and Timor (Mehra 1985); Sulawesi (Reid and Ivory 1983); Philippines (dela Viña and Engle 1985); Papua New Guinea by B. Pengelly (Anon. 1985); and Hainan Island, China (Schultze-Kraft et al. 1984). No <u>D. ovalifolium</u> was found during these collections other than one by K.L. Mehra, KLM 309 (syn. CIAT 23762) from SE Sulawesi, Indonesia which is probably a hybrid with <u>D</u>. heterocarpon.

The collection sites of <u>D</u>. <u>ovalifolium</u> germplasm extend between latitudes 20°N in the extreme north of Thailand and almost 4°S in South Sumatra, Indonesia, and between longitudes 98°E in Aceh, Sumatra, Indonesia and almost 105°E in northeast Thailand (Figure 1 and Table 1). There is a concentration of collecting sites in southern Thailand between latitudes 6°N and 12°N. We believe that this does represent a real concentration of the species in that zone as systematic searches have also been made throughout other parts of Thailand (Pattanavibul and Schultze-Kraft, in press).

Mean total annual precipitation and the number of dry months (defined either as mean monthly rainfall <60 or <100 mm) differed among collection sites (Table 1). Total precipitation ranges from 1190-4540 mm/year with most accessions originating from the 2000-3000 mm-range (Table 1). The driest collection sites are in northern and northeastern Thailand with a rainfall of 1200-1800 mm/year and a dry season of 4-6 months (<60 mm) or 6-7 months (<100 mm). Collection sites are, however, only scattered in these drier regions. It is noteworthy that a dry season of 1-3 months with annual rainfall in the range of 2000-3000 mm/year is characteristic of southern Thailand, the zone of major concentration of collection sites. South of 6°N the collection sites are again quite scattered. The general rainfall range continues to be the same (2000-3000 mm/year) but there is no month with <60 mm rainfall. It is, however, interesting to note that the concentration of locations in North Sumatra, Indonesia coincides with a rainfall distribution characterized by 1-2 months with <100 mm precipitation. D. ovalifolium is, therefore, a species of high-rainfall regions which, however, requires some kind of dry-season stress.

Soils at the collection sites ranged from quartz sands to cracking paddy clays and were mostly acid (pH 4-6). The natural habitat is very similar to that of most other legumes collected in SE Asia; there seem to be no ecological niches specific to <u>D</u>. <u>ovalifolium</u>. It is usually found at the edges of gallery forests or gallery scrub; on fallow and waste-lands; in <u>Imperata cylindrica</u> grasslands; at the borders of paddy fields and plantations of rubber, coconut, and oil-palm; and spontaneously, that is, not planted, appearing inside young tree plantations. In many instances, <u>D</u>. <u>ovalifolium</u> was found growing under shady conditions. With a few exceptions from northern Thailand, the altitudinal range of collection sites was 5-200 m. Germplasm from northern Thailand originates from sites at 310-900 m.a.s.l. D. ovalifolium is, therefore, predominantly a lowland species.

#### PRELIMINARY EVALUATION

The objective of the preliminary evaluation was to characterise the available <u>D</u>. <u>ovalifolium</u> collection by a series of agronomic traits and so create a base for future selection and plant breeding.

#### Materials and methods

The preliminary evaluation trial was conducted at the CIAT experimental station at Santander de Quilichao, Cauca, Colombia. The site is located at latitude 3° 06'N and longitude 76° 31'W and is 990 m above sea level. The experimental plots are on a deep, well-drained Ultisol (orthoxic palehumult, clayey, kaolinitic, isohyperthermic). This soil is very acid (pH 4.1), has high Al saturation (89%), medium Mn content (47 ppm), low base status (0.45 meq of Ca, 0.12 meq of Mg, and 0.12 meq of K per 100 g of soil), medium available P (5 ppm Bray II), and high organic matter (6%). The mean annual rainfall is 1845 mm and occurs in a bi-modal pattern (March-June and September-December). The mean annual temperature is 24.8°C with a mean minimum of 18.3°C and a mean maximum of 29.5°C.

The accessions used were from CIAT's D. ovalifolium collection of which 84 accessions had seed available in September 1983. Ten accessions were materials received from other research institutions and commercial sources with no information on their origins (accessions CIAT 350, 3607, 3608, 3652, 3663, 3666, 3668, 3673, 3674, and 13400). Seventy-four accessions were field collections with known sites (Figure 1).

The trial was established in November 1983 by transplanting 6-week-old seedlings from jiffy pots to plots of space-planted, single rows. Eight plants per accession were transplanted. The experimental design consisted of randomised blocks with four replications. The distance between plants within a row was 0.5 m and between rows 2.0 m. The fertilizers applied were P, as triple superphosphate (20 kg of P per ha at planting), and N, as urea (25 kg of N per ha at three and six weeks after planting). Since there was no previous information on Rhizobium specificity of the collection, N fertilization was considered convenient in order to avoid plant performance being masked by such Rhizobium specificity effects.

The attributes measured were:

Cover rate — the number of days from planting to ground cover. Because <u>D. ovalifolium</u> is horizontally growing, a plot was considered to be covered when at least four plants in the row (50% of the plot) had touched each other and started to overlap.

Days to flower -- the number of days from planting to first flower. An accession was considered to be flowering when at least two plants were blooming.

Dry matter (DM) yields. A standardisation cut was made in July 1984. The plots were cut with shears at about 3 cm above soil level and trimmed to 1 m in width and 4 m in length. Four harvests to determine DM herbage yields were then taken at  $4\frac{1}{2}$  monthly intervals, using the same methodology of the standardisation cut. Whereas the samples to determine vertical growth were taken within two  $0.50 \times 0.50$  m frames, for the lateral growth all dry matter produced beyond the original 1-m plot width was measured. This methodology takes into account that D. ovalifolium grows horizontally when space-planted in single rows. Yields, expressed as kg/plot, are, therefore, composed of: both the tops dry matter produced as a result of lateral spread beyond the plot boundary and the tops regrowth from within the  $4-m^2$  plot. Fresh weight was determined in the field; two subsamples, weighing 200 g each, were taken for subsequent determination of DM percentage after 48 h oven-drying at 70°C, and for separation of leaves and stems.

Plant height and lateral growth. These were measured before each cut at five randomly chosen sites within each plot (plant height) and along each side (lateral growth). The proportion of lateral growth to plant height was used to describe the growth habit of the accessions.

Chemical analyses. Protein content in leaves and stems, and Ca, P, and tannin concentrations in leaves, were analysed in the  $4\frac{1}{2}$ -month- old regrowth harvested from the first cut.

Relative palatability. The 10-month-old regrowth after the last cut was evaluated for palatability. The trial was fenced-off with an electric fence and divided into two paddocks, consisting of replications 1 and 2, and 3 and 4, respectively. Each paddock was commonly grazed by three young Zebu steers from 08:00 to 16:00 hours over a period of seven days, during which the animals had no access to other forage. The activity of the animals and the accessions they ate were recorded every 5 minutes. The palatability of the accessions was then expressed in the form of a palatability index. This index was the ratio of the number of times an accession was eaten to the number of times an accession could be expected to be eaten if all the accessions were of equal palatability.

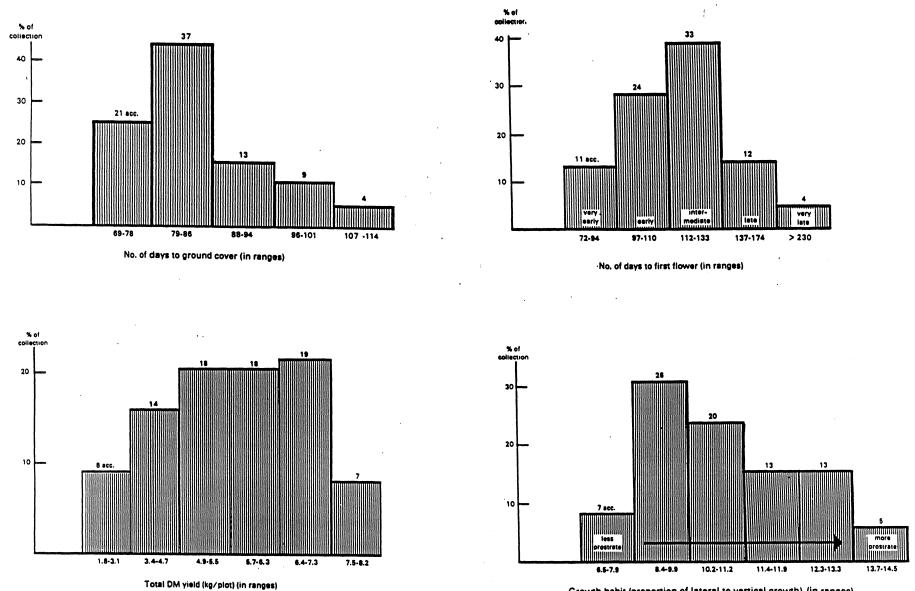
The accessions were classified into individual frequency distribution groups by performing cluster analyses (Ward 1963).

#### Results

The results are presented as frequency distribution graphs, showing in Figure 2 the number of days to ground cover, number of days to first flower, growth habit, and total dry matter yield, and in Figure 3 the concentrations, in leaves, of crude protein, phosphorus, calcium, and tannins, and the palatability index. Whereas the accessions of the respective groups are listed in the Appendix, in Tables 2 and 3 the individual data are presented for each accession. These include the number of days to ground cover and until first flower, crude protein content of stems and leaves, concentrations, in leaves, of P, Ca, and tannins, and palatability index (Table 2). The DM yields at each of the four cuts, the respective total yield, and the measured lateral and vertical plant growth are given in Table 3. Table 4 correlates all 15 attributes.

<u>Cover rate</u>. The cover rate ranged between 69 and 114 days from transplanting to plot cover (Figure 2). Sixty-nine percent of the collection, that is, 58 accessions, including several representatives of the commercial cultivar, needed 69-86 days. The remaining 26 accessions took even longer.

<u>Days to flower</u>. This characteristic was very variable (Figure 2), ranging between 72 and 174 days to first flower. Four accessions did not come to flower and were classified as "very late". It is noteworthy that these "very late" accessions constitute a group of morphologically distinct ecotypes unique for their pronounced acuminate leaflet shape and their consistently trifoliolate leaves. Furthermore, they have often markedly reddish leaves, presumably, because of a high anthocyanin content. These four accessions most likely represent an intermediate form between <u>D</u>. ovalifolium and D. heterocarpon.



Growth habit (proportion of lateral to vertical growth) (in ranges)

Figure 2. Frequency distribution of number of days to ground cover, number of days to first flower, total dry matter yield, and growth habit in a 84-accession collection of <u>Desmodium</u> <u>ovalifolium</u>, Quilichao, Colombia.

CIAT	Ground	days to First		protein x 6.25)		ercentag n leaves		Palatabilit
no.	cover	flower	Stems	Leaves	P	Ca	Tannins	index
350	96	125	7.9	12.9	0.11	0.36	32.9	0.49
3607	94	115	9.3	14.7	0.11	0.40	31.0	1.27
3608	74	106	8.4	14.2	0.12	0.45	31.5	1.22
3652	90	88	7.5	13.5	0.12	0.42	31.0	1.35
3663	81	121	8.9	12.9	0.10	0.33	32.9	0.78
3666	86	76	10.3	16.3	0.13	0.39	23.0	1.06
3668	77	109	9.3	12.4	0.11	0.36	31.5	1.59
3673	111	73	10.1	16.3	0.14	0.41	33.6	0.65
3674	80	112	9.3	13.5	0.11	0.41	33.6	0.65
3776	86	114	7.7	13.1	0.11	0.33	35.6	0.86
3778	107 114	119 147	8.9 9.4	15.1 13.6	0.16 0.14	0.31	21.7 25.7	0.65 1.27
3780 3781	78	112	9.8	13.6	0.14	0.38	34.0	0.61
3784	81	79	9.3	15.3	0.12	0.34	25.1	0.45
3788	79	72	8.9	14.0	0.14	0.34	25.5	1.51
3793	88	100	9.6	13.8	0.13	0.37	32.0	0.41
3794	78	101	8.4	13.5	0.11	0.37	34.1	0.61
3030	101	127	9.1	13.8	0.10	0.27	31.1	0.90
3081	82	174	10.0	14.5	0.11	0.36	33.6	0.53
3082	84	126	8.8	15.1	0.13	0.39	30.8	1.31
3083	84	151	10.7	15.9	0.13	0.32	33.0	1.88
3085	110	130	10.5	17.1	0.15	0.36	28.8	1.14
3086	83	125	10.0	14.7	0.11	0.39	31.1	1.84
3087	76	97	9.1	13.6	0.10	0.33	34.8	0.45
3088	86	115	8.3	13.3	0.11	0.33	34.2	1.27
3089	85	116	8.6	13.6	0.11	0.33	30.6	1.06
3090	80	131	6.3	12.6	0.10	0.31	32.5	1.06
3091	96	136	8.8	13.6	0.12	0.31	32.6	0.57
3092	80	99	8.1	12.6	0.12	0.34	32.2	1.14
3093	93	156	9.3	13.5	0.13	0.37	32.8	1.02
3094	89	141	8.3	12.9	0.11	0.33	32.5	1.39
3095	79	99	8.1	13.6	0.11	0.33	34.5	0.82
3096	81	126	7.5	13.3	0.11	0.43	32.7	0.65
3097	77	109	9.1	13.6	0.13	0.37	29.4	1.56
3098	83	120	8.3	12.3	0.11	0.30	31.9	1.15
3099	83	117	9.8	14.2	0.13	0.45	33.9	0.73
3100	77	129	10.3	13.6	0.11	0.37	32.0	1.19
3101	92	149	10.3	14.7	0.12	0.37	32.1	0.98
3102	76	102	7.0	13.8	0.11	0.44	34.5	0.74
3103	77	139	8.6	15.8	0.11	0.38	34.1	1.02
3104	84	108	6.5	12.4	0.11	0.34	31.8	0.86
3105	92 89	140 138	8.4 10.0	12.9	0.11 0.12	0.43 0.36	29.4 33.7	1.92 0.73
3106 3107	74	110	8.9	14.2 12.3	0.12	0.36	33.1	1.06
3108	80	90	8.1	14.9	0.12	0.30	33.0	0.69
3109	82	104	7.5	12.0	0.11	0.36	26.4	1.55
3110	78	93	11.6	15.9	0.14	0.57	21.1	1.35
3111	83	115	9.3	12.8	0.11	0.44	27.4	0.98
3112	69	n.f. <sup>b</sup>	7.7	14.9	0.14	0.38	29.9	0.78
3113	76	99	6.5	14.5	0.12	0.36	29.3	1.88
3114	81	97	7.9	14.2	0.12	0.30	35.0	0.78
3115	76	90	8.8	14.0	0.11	0.45	32.1	1.10
3116	80	107	7.7	14.9	0.13	0.38	31.4	0.69
3117	81	82	8.6	13.1	0.12	0.38	31.9	0.78
3118	76	120	8.8	13.3	0.11	0.28	36.1	0.61
3120	82	112	8.9	13.6	0.12	0.37	31.6	0.82
3121	74	97	9.6	13.5	0.13	0.37	39.9	1.02
3122	76	102	9.3	13.1	0.14	0.40	26.5	0.82
3123	80	130	9.3	14.5	0.13	0.37	30.7	0.49
3124	81	98	8.9	13.6	0.13	0.40	34.9	0.78
3125	74	115	7.5	13.6	0.11	0.35	32.5	1.27
3126	78	105	8.1	12.8	0.12	0.32	43.0	0.74
3127	80	145	8.6	14.0	0.12	0.32	35.2	0.94
3128	82	111	8.3	13.3	0.11	0.38	30.0	1.27
3129	75	110	11.8	13.5	0.12	0.27	40.2	0.37
3130	81	139	10.5	16.3	0.12	0.41	30.6	1.10
3131	81	133	11.6	16.3	0.11	0.34	38.2	1.10
3132	90	118	11.9	15.6	0.12	0.38	40.7	1.10
3133	92	129	11.2	15.9	0.12	0.39	36.0	0.69
3134	94	n.f.	7.7	16.4	0.12	0.40	30.6	0.53
3135	80	128	10.9	15.3	0.10	0.29	37.3	1.35
3136	88	117	10.7	16.3	0.12		34.1	0.74
3137	79	105	11.6	- 18.0	0.12	0.36	35.6	0.32
3138	96	n.f.	11.8	15.3	0.13	0.43	36.5	0.28
3139	84	104	12.4	16.6	0.12	0.38	37.5	1.02
3140	85	n.f.	11.0	15.8	0.13	0.46	39.5	0.08
3289	99	108	14.4	19.6	0.13	0.45	25.4	1.84
3302	79	115	11.2	17.0	0.11	0.40	42.2	0.78
3305	97	111	14.7	19.3	0.13	0.48	29.5	2.37
3306	98	83	10.3	14.5	0.12	0.47	29.7	0.98
3307	75	75	10.3	15.9	0.12	0.38	30.0	1.02
3370	99	118	10.1	17.5	0.12	0.42	26.8	0.90
3371	93	110	11.4	16.6	0.13	0.47	28.0	1.72
3400	95 ility index		10.9	16.4	0.12	0.33	32.3	1.10

Table 2. Days to ground cover and to first flower, stem and leaf crude protein content, concentration of phosphorus, calcium, and tannins in leaves, and palatability index of 84 <u>Desmodium ovalifolium</u> accessions.

 $\mathcal{A}$ 

 $\underline{b}$ / n.f. = Plants did not flower during the experimental period.

	Desmodium ova						
CIAT				kg/plot)	T-4-1		growth (cm)
accession	Cut 1	Cut 2	Cut 3	Cut 4	Total 1-4	Lateral	Vertical
<u>no.</u> 350	1.60	1.31	1.48	1.14	5.53	77.2	7.2
3607	2.41	1.80	1.00	1.21	6.42	82.6	9.8
3608	2.16	1.58	1.01	1.14	5.89	78.8	8.3
3652	1.67	1.57	1.47	1.11 1.38	5.82 6.13	77.7 81.6	8.8
3663 3666	1.87	1.58	1.30 0.82	1.38	4.31	66.4	5.7
3668	2.05	1.47	1.02	1.27	5.81	82.0	7.0
3673	1.19	1.05	0.93	1.30	4.47	71.9	5.6
3674	1.77	1.35	1.29	0.95	5.36	76.5	8.7
3776	1.90	1.73	1.25	1.08	5.96	79.4	7.4
3778 3780	0.81 0.80	0.61 0.40	0	0.71 0.63	2.13 1.83	65.1 54.3	4.5 4.2
3781	2.01	1.90	0.74	0.70	5.35	82.5	6.5
3784	1.17	0.86	0.66	0.89	3.58	66.3	5.6
3788	0.97	0.87	0.70	1.19	3.73	68.7	4.9
3793	0.82	0.54	0	0.73	2.09	68.1	4.8
3794 13030	2.09 2.00	1.57 2.12	1.13 1.95	1.11 1.64	5.90 7.71	81.3 92.5	6.2 7.0
13081	1.98	1.36	1.78	1.68	6.80	82.5	7.4
13082	2.23	2.04	2.01	1.55	7.83	91.3	8.2
13083	1.45	1.77	1.71	1.56	6.49	87.5	7.3
13085	1.36	1.19	0.67	1.08	4.30	68.9	5.0
13086	1.65	1.62	1.63	1.10	6.00	85.8	7.5
13087	2.13	1.74 1.85	1.79 1.51	1.15 1.25	6.81 6.39	81.9 81.2	8.7 7.5
13088 13089	2.12	2.00	1.10	1.38	6.60	79.0	8.2
13090	2.05	1.79	1.50	1.36	6.70	77.0	7.8
13091	1.07	1.04	0	0.61	2.72	65.0	4.7
13092	1.86	1.09	1.31	1.12	5.38	76.9	9.7
13093	1.09 1.34	1.27 1.56	0.72 1.25	0.91 1.13	3.99 5.28	66.7 77.8	6.3 7.5
13094 13095	1.96	1.78	1.32	1.31	6.37	80.1	7.3
13096	1.79	1.32	1.12	1.10	5.33	76.8	10.7
13097	2.27	2.33	2.08	1.36	8.04	86.6	10.0
13098	1.43	1.35	1.20	1.19	5.17	78.1	7.0
13099	1.98	1.71	1.08	1.38	6.15	76.0	5.9
13100	1.89 2.01	1.53	1.00 0.96	1.29 0.97	5.71 5.30	81.9 80.9	7.1 6.6
13101 13102	1.26	1.23	1.09	1.03	4.61	79.4	8.5
13103	1.58	1.87	1.60	1.45	6.50	80.7	6.9
13104	1.61	1.45	1.30	1.14	5.50	78.1	7.4
13105	2.20	2.34	2.09	1.61	8.24	91.5	14.0
13106	1.84	1.83	1.33	1.42	6.42	82.3	7.2
13107 13108	1.95	1.88	1.41 0.55	1.31 0.76	6.55 3.57	87.0 72.1	10.3 6.7
13109	1.54	1.26	0.69	1.12	4.61	74.8	6.3
13110	1.36	1.07	0.87	0.78	4.08	75.6	6.0
13111	1.54	1.38	1.27	1.15	5.34	79.7	9.4
13112	1.48	0.81	0.24	0.31	2.84	66.9	5.9
13113 13114	2.23 1.69	1.36 1.63	1.34 1.24	0.87 0.84	5.80 5.40	81.8 76.3	11.0 7.0
13115	2.24	1.78	1.92	1.56	7.50	83.7	9.2
13116	1.72	1.82	1.51	1.17	6.22	84.2	8.3
13117	1.47	1.14	0.91	1.17	4.69	72.9	5.9
13118	1.80	1.74	1.47	1.23	6.24	81.8	7.6
13120	1.76	1.63	1.33	1.09	5.81	81.0	7.1
13121 13122	2.05 1.09	1.91 0.85	1.53 0.90	1.05	6.54 3.86	83.9 71.4	8.6 6.6
13122	1.65	1.47	1.29	0.99	5.40	69.8	9.1
13124	1.50	1.30	1.19	1.00	4.99	77.4	7.3
13125	2.62	2.15	1.69	1.56	8.02	88.7	11.4
13126	1.67	1.59	1.33	1.22	5.81	80.2	8.4
13127 13128	1.80 2.01	2.01 2.02	1.85 1.85	1.44 1.28	7.10 7.16	78.2 86.2	11.6 8.7
13129	1.37	1.39	0.95	1.23	4.94	70.4	7.2
13130	2.20	1.81	1.56	1.04	6.61	81.7	8.7
13131	2.08	1.57	1.59	1.34	6.58	82.7	8.8
13132	1.73	1.89	1.77	1.22	6.61	84.1	9.4
13133	1.92 1.15	1.82	1.47 0.64	1.08	6.29 2.95	82.5	7.7
13134 13135	1.68	0.85 1.51	1.51	0.31 1.12	2.95 5.82	78.7 83.4	6.2 9.1
13136	1.78	1.39	0.93	1.06	5.16	75.2	8.1
13137	1.24	1.27	0.86	1.02	4.39	77.8	6.7
13138	1.01	0.88	0.32	0.86	3.07	68.7	5.5
13139	2.07	1.96	1.38	1.09	6.50	88.2	9.5
13140	1.39 1.56	0.42	0	0.18	1.99	58.0	6.0
13289 13302	1.99	1.71 2.05	1.41 1.79	1.36 1.43	6.04 7.26	82.7 85.9	8.6 9.7
13302	1.44	1.20	1.26	1.43	5.30	71.9	5.8
13306	1.62	1.71	0.69	0.90	4.92	76.8	6.1
13307	1.42	1.07	0.48	0.48	3.45	66.2	5.6
13370	2.16	1.39	1.14	0.70	5.39	82.6	7.6
13371	1.84	1.26	1.32	1.39	5.81	79.1	7.2
13400	2.03	2.28	1.83	1.64	7.78	87.4	9.0
LSD (0.01)	0.74	0.68	0.85	0.58	2.11	9.9	1.5

 Table 3. Dry matter yields, lateral growth and plant height (vertical growth) of 84

 Desmodium ovalifolium accessions.

ari	Colombia	1	2	3	4	5	6	7	8	9	10	11	12	13	14	15
1.	DM yield Cut 1	1.00														
2.	DM yield Cut 2	0.78**	1.00												• •	
	DM yield Cut 3	0.70**	0.83**	1.00											·	
4.	DM <b>yield</b> Cut 4	0.50**	0.69**	0.77**	1.00											
	Total DM yield	0.85**	0.94**	0.94**	0.81**	1.00										
6.	Lateral growth	0.74**	0.84**	0.84**	0.65**	0.87**	1.00		ъ.							
	Plant height	0.69**	0.67**	0.72**	0.47**	0.73**	0.65**	1.00								
	No. of days to ground cover	-0.33**	-0.23*	-0.26*	-0.08	-0.26*	-0.25*	-0.34**	1.00							
	No. of days to first flower	-0.18	-0.30**	-0.29**	-0.42**	-0.32**	-0.22**	-0.14	0.10	1.00						
	X of CP in leaves	-0.05	-0.003	0.05	0.05	0.01	0.07	-0.08	0.41**	-0.07	1.00					
	X of CP in stems	-0.11	-0.04	-0.04	0.06	0.04	-0.03	-0.15	0.29**	0.04	0.64**	1.00				
	X of P in leaves	-0.49**	-0.43**	-0.43**	-0.28**	-0.47**	-0.50**	-0.41**	0.23*	0.05	0.04	0.31**	1.00			
	X of Ca in leaves	0.05	-0.09	-0.04	-0.11	-0.05	-0.003	-0.05	0.02	0.10	0.34**	0.32**	0.09	1.00		
	<b>X</b> of tannins in leaves	0.27*	0.32**	0.27*	0.12	0.29**	0.26*	0.28**	-0.31**	0.16	-0.12	0.06	-0.24*	-0.25*	1.00	
	Palatability index	0.21*	0.27*	0.34**	0.39**	0.33**	0.33*	0.25*	0.13	-0.28**	0.20	0.14	-0.05	0.18	-0.37**	1.00

Table 4. Correlation coefficients for variables measured during preliminary evaluation of a 84-accession collection of Desmodium ovalifolium, Quilichao, Colombia.

\* P <0.05; \*\* P <0.01

. .

<u>Total DM yield</u>. This attribute was highly variable. The extremes were 1.8 and 8.2 kg/plot harvested during the 76-week experimental period (Figure 2). The highest yielding group was composed of the accessions CIAT 13030, 13082, 13097, 13105, 13115, 13125, and 13400. There was a negative, although not high, correlation between total DM yield and the number of days to first flower (r = -0.32\*\*). For example, all of the four "very late" flowering accessions fell into the lowest DM yield group. Yields of the individual cuts followed a variation pattern similar to that of total DM yield (Table 3). The DM yields of all individual cuts were positively correlated with each other, with correlation coefficients ranging from r = 0.50\*\* to r = 0.94\*\* (Table 4). As expected, there was also a high positive correlation between yield and lateral plant growth, and yield and vertical growth (Table 4). All accessions proved to be well adapted to the acid soil of the experimental site; none showed nutrient deficiency nor toxicity symptoms. No diseases or insect pests were detected.

<u>Growth</u> habit. Under the experimental conditions, the collection exhibited considerably more lateral than vertical growth. Although the proportion of lateral to vertical growth ranged from 6.5 - 14.5, all accessions had a pronounced prostrate growth habit (Figure 2, Table 3).

<u>Crude protein</u>. The CP concentration in leaves ranged from 12.0-19.6%, with almost 40% of the collection falling into the 13.1-14.1% group (Figure 3, Table 2). The accessions in the two highest CP groups were CIAT 13085, 13137, 13302, 13370, 13289, and 13305. No association was confirmed between CP content and palatability index (Table 4). However, the two accessions with the highest leaf CP values (CIAT 13289 and 13305 with 19.3\% and 19.6\%, respectively), also had very high palatability indices (ranking third and first, respectively). There is a positive correlation between leaf CP and stem CP (r = 0.64\*\*) (Table 4).

<u>P and Ca concentrations in leaves</u>. Concentrations of P ranged from 0.10-0.16%, and of Ca from 0.27-0.57% (Figure 3, Table 2). The negative correlation between the percentage of P and all yield components (Table 4) reflects a dilution effect.

Tannin concentration in leaves. This attribute showed a continuous variation between 21.1% and 43.0% (Figure 3, Table 2). The group with the lowest values comprised accessions CIAT 3666, 3778 and 13110, two of which (CIAT 3666 and 13110) are amongst the earliest flowering accessions. However, there was no significant correlation between these attributes (Table 4).

<u>Palatability index</u>. The variation of this attribute was very wide -the extremes were 0.10 and 2.37 (Figure 2, Table 2). The most palatable accession was CIAT 13305, followed by a group that comprised CIAT 3668, 13083, 13086, 13105, 13113, 13289, and 13371. As the correlation coefficients show, early flowering accessions were somewhat more palatable (r = -0.28\*\*) as were the accessions with low tannin content (r = -0.37\*\*) (Table 4).

#### DISCUSSION AND CONCLUSIONS

Further collecting in SE Asia is needed to continue broadening the germplasm base of this important forage legume. Collection should concentrate on countries so far unsampled such as Burma, Kampuchea, Laos, and Vietnam. Because of taxonomic problems, there is no botanical information on the geographic distribution of <u>D</u>. <u>ovalifolium</u>. As a result, no areas of any particular population frequency and diversification can be identified for

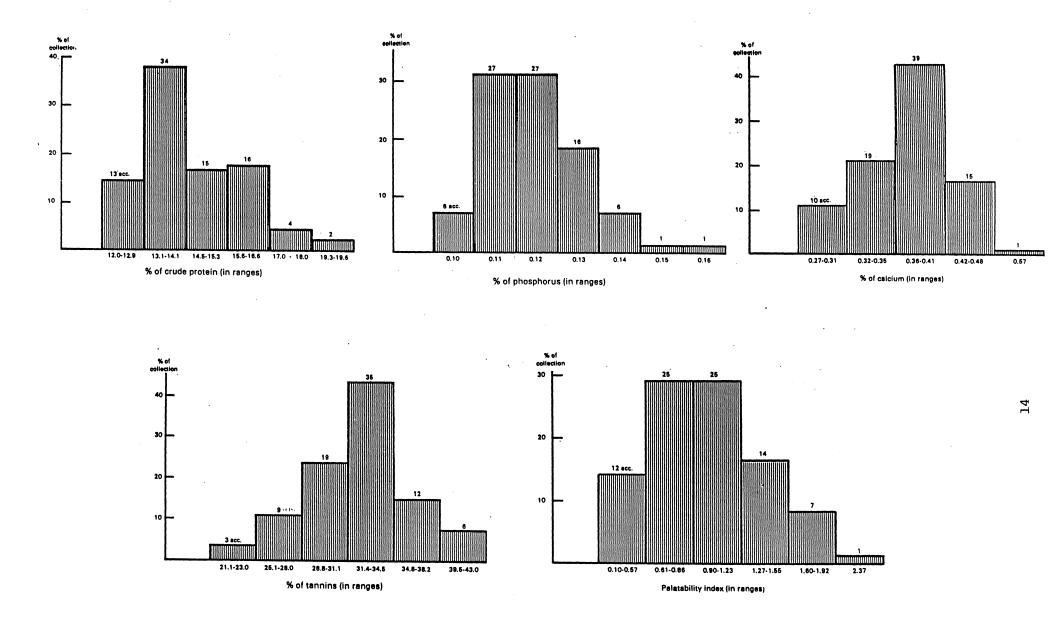


Figure 3. Frequency distribution of crude protein, phosphorus, calcium, and tannin concentration in leaves, and palatability index in a 84-accession collection of <u>Desmodium</u> ovalifolium, Quilichao, Colombia.

geographically focused collection activities. Future collection efforts in the region must, therefore, be broadly based.

All characters measured in the preliminary evaluation trial were moderately to highly variable. Consequently, there seems to be considerable scope for selection for further evaluation and eventual cultivar development or breeding. Examples of accessions of special value are: the very early flowering accessions which may be useful for regions with short growing seasons; and accessions with high nutritive quality (high palatability and CP content) such as CIAT 13289 and 13305.

In this experiment no evaluations on resistance to pests and diseases, particularly stem-gall nematode and <u>Synchytrium</u>, were performed because these problems do not exist in the Quilichao region. However, at the Carimagua research station in the Colombian Llanos Orientales, considerable intraspecific variation with respect to stem gall nematode was observed (CIAT 1985).

Two other important characteristics namely, seed-production potential and drought tolerance, were not evaluated in this experiment because of the peculiar rainfall pattern in the Quilichao region. The rainfall distribution is bi-modal and the wet and dry seasons are frequently interrupted by short dry and wet spells, respectively. The formation of seeds was, therefore, very irregular, and the dry seasons were not long enough to allow the clear expression of drought-stress symptoms.

Another character which the whole <u>D</u>. <u>ovalifolium</u> collection warrants to be screened for, is tolerance to shade. If this trait is as variable as the other characteristics observed in this preliminary evaluation trial, it might well be possible to identify accessions which are more shade-tolerant than the commercial cover-crop variety.

The P and Ca concentrations (0.10-0.16% and 0.27-0.57%, respectively) are low when compared to other tropical legumes. For example, a 130-accession collection of <u>Centrosema</u> <u>brasilianum</u> contained 0.13-0.26% of P and 0.37-1.17% of Ca in 5½-month-old tissue of whole plants (Schultze-Kraft and Belalcázar 1988). Whereas the Ca concentrations in <u>D</u>. <u>ovalifolium</u> meet animal requirements, the P concentrations are marginal (NRC 1976). However, the range of CP content in leaves (12.0-19.6\%) is the same as that of <u>C</u>. brasilianum (Schultze-Kraft and Belalcázar 1988).

The preliminary evaluation trial did not show any relationship between the environmental conditions of the original collection sites and germplasm performance. For example, the accessions from the low rainfall areas in northeastern Thailand (1200-1800 mm/year, 5-6 dry months) were distributed across the "early" to "late" flowering groups; none of them grouped under "very early" flowering as one might have expected.

For further regional testing of <u>D</u>. <u>ovalifolium</u> we suggest to use a core collection which includes: a series of accessions that represent the wide natural distribution of the species; and accessions that, on the basis of the preliminary data reported here, are particularly promising in such important plant characters as days to flower (representatives of the principal groups), DM yields, CP content, and palatability. Such a core collection would comprise the following accessions: CIAT 350 (control), 3778, 13085, 13089, 13105, 13110, 13112, 13115, 13125, 13138, 13289, 13305, 13307, 13370, 13371, 13400, 13645, 13647, 13651, 13656, 13657, 23197, 23618, 23655, 23656, 33058, 33059 and 33060. This list will have to be modified once the remaining 53 accessions of the <u>D</u>. ovalifolium world collection have been subjected to a preliminary evaluation similar to the one described here.

#### ACKNOWLEDGMENTS

The authors thank Ing. Ind. Germán Lema for his valuable assistance with the statistical analyses.

## REFERENCES

Anon. (1985). Commonwealth Plant Introduction List No. 113 (November,
1982 - December, 1983). Aust. Plant Introd. Rev. 17, A/88-A/100.
CIAT (Centro Internacional de Agricultura Tropical) (1979). CIAT Beef
Program annual report 1978. pp. B19-B32.
. (1985). CIAT Tropical Pastures Program annual report 1984.
pp. 91-123.
. (1987). CIAT Tropical Pastures Program annual report 1986.
pp. 247-270.
Grof, B. (1982). Performance of <u>Desmodium</u> ovalifolium Wall. in legume
grass associations. Trop. Agric. (Trinidad). 59, 33-37.
Imrie, B.C., Jones, R.M., and Kerridge, P.C. (1983). Desmodium. In:
Burt, R.L., Rotar, P.P., Walker, J.L., and Silvey, M.W. (eds.). The Role
of <u>Centrosema</u> , <u>Desmodium</u> and <u>Stylosanthes</u> in Improving Tropical
Pastures. Westview Press, Boulder, Colorado, USA. pp. 97-140.
Lenné, J.M. (1981). Reaction of Desmodium species and other tropical
pasture legumes to the root-knot nematode Meloidogyne javanica. Trop.
<u>Grass1. 15</u> , 17-20.
Lenné, J.M. (1985). Synchytrium desmodii, cause of wart disease of the
tropical pasture legume Desmodium ovalifolium in Colombia. Plant Dis.
<u>69</u> , 806–808.
Mehra, K.L. (1985). Collection of germplasm of Desmodium and related
genera in Indonesia. Proceedings, XV Int. Grassld. Congr., Kyoto,
Japan. pp. 115-116.
NRC (National Research Council) (1976). Nutrient requirements of
domestic animals 4. Nutrient requirements of beef cattle. 4th. Nat.
Acad. Sci. Washington, D.C.
Ohashi, H. (1973). The Asiatic species of <u>Desmodium</u> and its allied
genera (Leguminosae). Gingkoana No. 1. Academia Scientific Book,
Tokyo.
Pattanavibul, S., and Schultze-Kraft, R. (1985). Collecting germplasm of
Desmodium and Pueraria phaseoloides in Thailand and peninsular
Malaysia. Proceedings, XV Int. Grassld. Congr., Kyoto, Japan. pp.
112–114.
Pattanavibul, S., and Schultze-Kraft, R. (in press). Germplasm
collection of tropical forage legumes in Thailand. Thai J. Agric. Sci.
21.
Pizarīō, E.A. (ed.) (1985). Red Internacional de Evaluación de Pastos

Tropicales. Resultados 1982-1985. 3a. Reunión de la RIEPT. Centro Internacional de Agricultura Tropical, Cali, Colombia. Vols. I and II.

Reid, R., and Ivory, D.A. (1983). Forage introduction for the northern tropics. CSIRO Aust. Div. Trop. Crops and Pastures, Ann. Rep. 1982-83. p. 19.

Ridzwan, A.H., and Sariam, O. (1982). Establishment of <u>Desmodium</u> ovalifolium on an Ultisol. Pertanika. <u>5</u>, 53-57.

Rotar, P.P. (1965). Tannins and crude proteins of tick clovers (Desmodium spp.). Trop. Agric. (Trinidad). <u>42</u>, 333-337.

Salinas, J.G., and Lascano, C. (1983). La fertilización con azufre mejora la calidad de <u>Desmodium</u> ovalifolium. CIAT Boletín Informativo de Pastos Tropicales. 5, 1-6.

Schultze-Kraft, R., Jiang, H.M., and Huang, X.W. (1984). Tropical forage legumes on Hainan Island, China. IBPGR News1. 59, 1-3.

Schultze-Kraft, R., Gani, A., and Siregar, M.E. (1987). Collection of native forage legume germplasm in Sumatra, Indonesia. <u>IBPGR/SEAN</u>. <u>11</u>, 4-6.

Schultze-Kraft, R., and Belalcázar, J. (1988). Germplasm collection and preliminary evaluation of the pasture legume <u>Centrosema</u> <u>brasilianum</u> (L.) Benth. Trop. Agric. (Trinidad). <u>65</u>, 137-144.

Siddiqui, M.R., and Lenné, J.M. (1984). Pterotylenchus cecidogenus n.gen., n.sp., a new stem-gall nematode parasitizing <u>Desmodium</u> ovalifolium in Colombia. J. Nematol. 16, 62-65.

Sobrinho, J.M. (1982). Yield performance and other agronomic characters of eighteen accessions of <u>Desmodium</u> <u>ovalifolium</u> Wall. and one accession of <u>D. heterocarpon</u>. M.Sc. Thesis, New Mexico State. University, Las Cruces, New Mexico, USA, 66 p.

de la Viña, A.C., and Engle, L.M. (1985). Forage legume collection in the Philippines. IBPGR/SEAN. 9, 9-10.

Ward, J.H. (1963). Hierarchical grouping to optimize an objective function. J. Am. Stat. Assoc. 58, 236-244.

Williams, R.J. (1983). Tropical legumes. In: McIvor, J.G. and Bray, R.A. (eds.). Genetic resources of forage plants. CSIRO, Melbourne, Australia. pp. 17-37.

# APPENDIX

坨

Α.	<u>D</u> . <u>ovalifolium</u> cover):	accessions in cover-rate groups (no. of days to ground
	69 - 78	3608, 3668, 3781, 3794, 13087, 13097, 13100, 13102,
		13103, 13107, 13110, 13112, 13113, 13115, 13118, 13121,
	79 - 86	13122, 13125, 13126, 13129, 13307 3663, 3666, 3674, 3776, 3784, 3788, 13081, 13082, 13083,
		13086, 13088, 13089, 13090, 13092, 13095, 13096, 13098,
	·· -	13099, 13104, 13108, 13109, 13111, 13114, 13116, 13117,
		13120, 13123, 13124, 13127, 13128, 13130, 13131, 13135,
		13137, 13139, 13140, 13302
	88 - 94	3607, 3652, 3793, 13093, 13094, 13101, 13105, 13106,
		13132, 13133, 13134, 13136, 13371
	96 - 101	350, 13030, 13091, 13138, 13289, 13305, 13306, 13370, 13400
	107 - 114	3673, 3778, 3780, 13085
Β.	D. <u>ovalifolium</u> flower):	accessions in days to flower groups (no. of days to first
	72 - 94	3652, 3666, 3673, 3784, 3788, 13108, 13110, 13115, 13117, 13306, 13307

	13306, 13307
97 - 110	3608, 3668, 3793, 3794, 13087, 13092, 13095, 13097,
	13102, 13104, 13107, 13109, 13113, 13114, 13116, 13121,
	13122, 13124, 13126, 13129, 13137, 13139, 13289, 13371
112 - 133	350, 3607, 3663, 3674, 3776, 3778, 3781, 13030, 13082,
	13085, 13086, 13088, 13089, 13090, 13096, 13098, 13099,
•	13100, 13111, 13118, 13120, 13123, 13125, 13128, 13131,
	13132, 13133, 13135, 13136, 13302, 13305, 13370, 13400
137 - 174	3780, 13081, 13083, 13091, 13093, 13094, 13101, 13103,
	13105, 13106, 13127, 13130
> 230	13112, 13134, 13138, 13140

# C. D. ovalifolium accessions in total DM yield groups (kg/plot):

1.8 - 3.1	3778, 3780, 3793, 13091, 13112, 13134, 13138, 13140
3.4 - 4.7	3666, 3673, 3784, 3788, 13085, 13093, 13102, 13108,
	13109, 13110, 13117, 13122, 13137, 13307
4.9 - 5.5	350, 3674, 3781, 13092, 13094, 13096, 13098, 13101,
	13104, 13111, 13114, 13123, 13124, 13129, 13136, 13305,
	13306, 13370
5.7 - 6.3	3608, 3652, 3663, 3668, 3776, 3794, 13086, 13099, 13100,
	13113, 13116, 13118, 13120, 13126, 13133, 13135, 13289,
	13371
6.4 - 7.3	3607, 13081, 13083, 13087, 13088, 13089, 13090, 13095,
	13103, 13106, 13107, 13121, 13127, 13128, 13130, 13131,
	13132, 13139, 13302
7.5 - 8.2	13030, 13082, 13097, 13105, 13115, 13125, 13400

D. <u>D. ovalifolium</u> accessions in growth habit groups (proportion of lateral to vertical growth):

6.5 - 7.9	13092, 13096, 13105, 13113, 13123, 13125, 13127
8.4 - 9.9	3607, 3608, 3652, 3674, 13087, 13089, 13090, 13097,
	13102, 13107, 13111, 13115, 13121, 13126, 13128, 13129,
	13130, 13131, 13132, 13135, 13136, 13139, 13140, 13289,
	13302, 13400
10.2 - 11.2	350, 3663, 3776, 13081, 13082, 13088, 13093, 13094,
	13095, 13098, 13104, 13108, 13114, 13116, 13118, 13122,
	13124, 13133, 13370, 13371
11.4 - 11.9	3666, 3668, 3784, 13083, 13086, 13100, 13103, 13106,
	13109, 13112, 13120, 13137, 13307
12.3 - 13.3	3673, 3780, 3781, 3794, 13030, 13099, 13101, 13110,
	13117, 13134, 13138, 13305, 13306
13.7 - 14.5	3778, 3788, 3793, 13085, 13091

E. D. ovalifolium accessions in % of crude protein groups:

ж.

12.0 - 12.9	350, 3663, 3668, 13090, 13092, 13094, 13098, 13104, 13105, 13107, 13109, 1311, 13126
13.1 - 14.1	3608, 3652, 3674, 3776, 3780, 3781, 3788, 3793, 3794, 13030, 13087, 13088, 13089, 13091, 13093, 13095, 13096, 13097, 13099, 13100, 13102, 13106, 13114, 13115, 13117, 13118, 13120, 13121, 13122, 13124, 13125, 13127, 13128,
	13129
14.5 - 15.3	3607, 3778, 3784, 13081, 13082, 13086, 13101, 13108, 13112, 13113, 13116, 13123, 13135, 13138, 13306
15.6 - 16.6	3666, 3673, 13083, 13103, 13110, 13130, 13131, 13132, 13133, 13134, 13136, 13139, 13140, 13307, 13371, 13400
17.0 - 18.0 19.3 - 19.6	13085, 13137, 13302, 13370 13289, 13305

F. D. ovalifolium accessions in % of P groups:

0.10	3663, 13030, 13087, 13090, 13107, 13135
0.11	350, 3607, 3668, 3674, 3776, 3794, 13081, 13086, 13088,
	13089, 13094, 13095, 13096, 13098, 13100, 13102, 13103,
	13104, 13105, 13109, 13111, 13115, 13118, 13125, 13128,
	13131, 13302
0.12	3608, 3652, 3781, 13091, 13092, 13101, 13106, 13108,
	13113, 13114, 13117, 13120, 13126, 13127, 13129, 13130,
	13132, 13133, 13134, 13136, 13137, 13138, 13139, 13306,
	13307, 13370, 13400
0.13	3666, 3784, 3793, 13082, 13083, 13093, 13097, 13099,
	13116, 13121, 13123, 13124, 13140, 13289, 13305, 13371
0.14	3673, 3780, 3788, 13110, 13112, 13122
0.15	13085
0.16	3778

G. D. ovalifolium accessions in % of Ca groups:

0.27 - 0.31 3778, 3780, 13030, 13090, 13091, 13098, 13114, 13118, 13129, 13135 0.32 - 0.35 3663, 3776, 3784, 3788, 13083, 13087, 13088, 13089, 13092, 13094, 13095, 13104, 13108, 13125, 13126, 13127, 13131, 13136, 13400

0.36 - 0.41 350, 3607, 3666, 3668, 3673, 3674, 3781, 3793, 3794, 13081, 13082, 13085, 13086, 13093, 13097, 13100, 13101, 13103, 13106, 13107, 13109, 13112, 13113, 13116, 13117, 13120, 13121, 13122, 13123, 13124, 13128, 13130, 13132, 13133, 13134, 13137, 13139, 13302, 13307 0.42 - 0.48 3608, 3652, 13096, 13099, 13102, 13105, 13111, 13115, 13138, 13140, 13289, 13305, 13306, 13370, 13371

0.57	· 1	.3.	11	0
------	-----	-----	----	---

20

H. D. ovalifolium accessions in % of tannins groups:

21.1 - 23.0	3666, 3778, 13110
25.1 - 28.0	3780, 3784, 3788, 13109, 13111, 13122, 13289, 13370,
	13371
28.8 - 31.1	3607, 3652, 3673, 13030, 13082, 13085, 13086, 13089,
	13097, 13105, 13112, 13113, 13123, 13128, 13130, 13134,
	13305, 13306, 13307
31.4 - 34.5	350, 3608, 3663, 3668, 3674, 3781, 3793, 3794, 13081,
	13083, 13088, 13090, 13091, 13092, 13093, 13094, 13095,
	13096, 13098, 13099, 13100, 13101, 13102, 13103, 13104,
	13106, 13107, 13108, 13115, 13116, 13117, 13120, 13125,
	13136, 13400
34.8 - 38.2	3776, 13087, 13114, 13118, 13124, 13127, 13131, 13133,
	13135, 13137, 13138, 13139
39.5 - 43.0	13121, 13126, 13129, 13132, 13140, 13302

I. D. ovalifolium accessions in palatability index groups:

0.10 - 0.57	350, 3784, 3793, 13081, 13087, 13091, 13123, 13129, 13134, 13137, 13138, 13140
0.61 - 0.86	3663, 3674, 3776, 3778, 3781, 3794, 13095, 13096, 13099, 13102, 13104, 13106, 13108, 13112, 13114, 13116, 13117, 13118, 13120, 13122, 13124, 13126, 13133, 13136, 13302
0.90 - 1.23	3608, 3666, 13030, 13085, 13089, 13090, 13092, 13093, 13098, 13100, 13101, 13103, 13107, 13111, 13115, 13121, 13127, 13130, 13131, 13132, 13139, 13306, 13307, 13370, 13400
1.27 - 1.55	3607, 3652, 3673, 3780, 3788, 13082, 13088, 13094, 13097, 13109, 13110, 13125, 13128, 13135
1.60 - 1.92 2.37	3668, 13083, 13086, 13105, 13113, 13289, 13371 13305

